## Hi-MO X6 § LR7-54HTH 455~470M Suitable for Distribution Market Simple design embodies modern style Highest efficiency with the best energy generation performance Better product warranty, better service 15-year Warranty for Materials and Processing 25-year Warranty for Extra Linear Power Output Complete System and **Product Certifications** IEC 61215, IEC 61730, UL 61730 ISO9001:2015: ISO Quality Management System ISO14001: 2015: ISO Environment Management System ISO45001: 2018: Occupational Health and Safety



IEC62941: Guideline for module design qualification and type approval









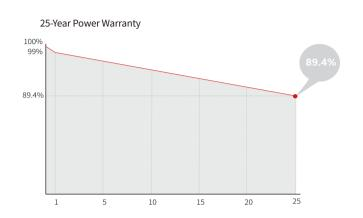
## LR7-54HTH 455~470M

23.0%
MAX MODULE
EFFICIENCY

0~3%
POWER
TOLERANCE


<1% FIRST YEAR POWER DEGRADATION 0.40% YEAR 2-25 POWER DEGRADATION

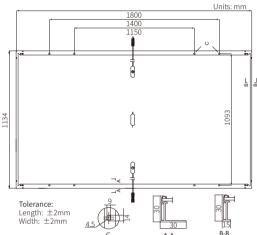
## **Additional Value**



## **Mechanical Parameters**

Cell Orientation	108 (6×18)			
Junction Box	IP68			
Output Cable	$4$ mm $^2$ , $\pm 1200$ mm length can be customized			
Glass	Single glass, 3.2mm coated tempered glass			
Frame	Anodized aluminum alloy frame			
Weight	21.6kg			
Dimension	1800×1134×30mm			
Packaging	36pcs per pallet / 216pcs per 20' GP / 864pcs per 40' HC			





<b>Electrical Characteristics</b>	STC: AN	M1.5 1000W/m <sup>2</sup> 25°C	NOCT	: AM1.5 800V	N/m <sup>2</sup> 20°C 1m/	S Test uncertainty fo	Pmax: ±3%		
Module Type	LR7-54HTH-455M		LR7-54HTH-460M		LR7-5	LR7-54HTH-465M		LR7-54HTH-470M	
Testing Condition	STC	NOCT	STC	NOCT	STC	NOCT	STC	NOCT	
Maximum Power (Pmax/W)	455	340.0	460	343.7	465	347.4	470	351.2	
Open Circuit Voltage (Voc/V)	39.15	36.76	39.35	36.95	39.55	37.13	39.75	37.32	
Short Circuit Current (Isc/A)	14.79	11.95	14.86	12.00	14.93	12.06	15.00	12.12	
Voltage at Maximum Power (Vmp/V)	32.98	30.09	33.19	30.29	33.39	30.47	33.59	30.65	
Current at Maximum Power (Imp/A)	13.80	11.30	13.86	11.35	13.93	11.41	13.99	11.45	
Module Efficiency(%)	22.3		22.5			22.8		3.0	

**Operating Parameters** 

Operational Temperature	-40°C ~ +85°C
Power Output Tolerance	0 ~ 3%
Maximum System Voltage	DC1500V (IEC/UL)
Maximum Series Fuse Rating	25A
Nominal Operating Cell Temperature	45±2°C
Protection Class	Class II
Fire Rating	IEC Class C

**Mechanical Loading** 

Front Side Maximum Static Loading	5400Pa
Rear Side Maximum Static Loading	2400Pa
Hailstone Test	25mm Hailstone at the speed of 23m/s

**Temperature Ratings (STC)** 

Temperature Coefficient of Isc	+0.050%/°C
Temperature Coefficient of Voc	-0.230%/°C
Temperature Coefficient of Pmax	-0.280%/°C

